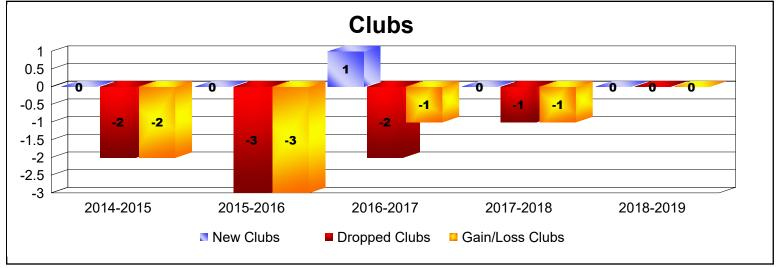
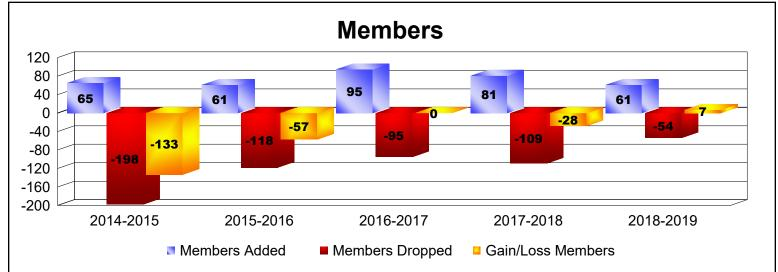
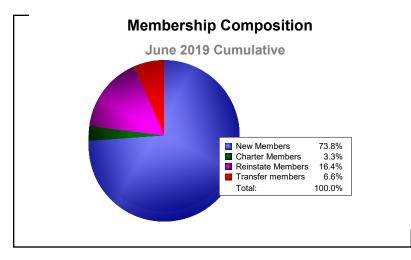
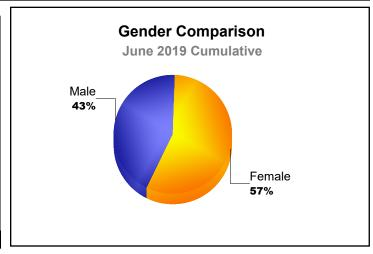
District 128 As of June 2019 Cumulative

Year	New Clubs	Dropped Clubs	Gain/ Loss Clubs	New Members	Charter Members	Reinstate Members	Transfer Members	Total Member Added	Total Members Dropped	Gain/ Loss Members
2014-2015	0	-2	-2	41	11	12	1	65	-198	-133
2015-2016	0	-3	-3	54	1	6	0	61	-118	-57
2016-2017	1	-2	-1	63	31	1	0	95	-95	0
2017-2018	0	-1	-1	72	4	5	0	81	-109	-28
2018-2019	0	0	0	45	2	10	4	61	-54	7
Average	0	-2	-1	55	10	7	1	73	-115	-42









MBR0065 Page 1 of 1 10/23/2019 1:29:21PM